

# **SMALL CAP EQUITY FUND**

# **FUND OBJECTIVE**

Seeks to provide investors with a total return consistent with a diversified portfolio of U.S. small capitalization stocks.

# **INVESTMENT STRATEGY**

The Fund invests primarily in U.S small capitalization common stocks and other equity-type securities of companies headquartered in the U.S. The weighted average market capitalization is typically under \$1.5 billion. The Fund employs shareholder engagement and social and environmental screens.

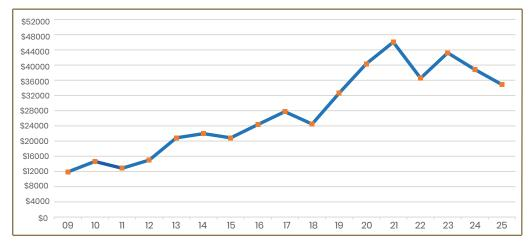
## **INVESTMENT PERFORMANCE**

Average Annual Performance % as of 03/31/2025	Qtr.	Year to Date	One Year	Three Years	Five Years	Ten Years
Small Cap Equity Fund	-10.17	-10.17	-7.64	0.18	13.13	6.43
Russell 2000 Index	-9.48	-9.48	-4.01	0.52	13.27	6.30
Lipper Small Cap Core	-7.61	-7.61	-3.29	1.90	15.26	6.52

All performance results are shown net of fees

# GROWTH OF \$10,000 (from 01/01/09 - 03/31/25)

This table reflects net performance



# **UCF OVERVIEW**

- Over \$1.2B in AUM
- Over 1,200 faith-based investors
- Expertise in sustainable and responsible Investing

#### **FUND DETAILS**

Benchmark	Russell 2000 Index
Inception	2005
Assets	\$58 million
Yield	1.24%

#### **EXPENSES & MINIMUMS**

Expense Ratio	1.10%
12b-1	0.00%
Front-End Load	0.00%
Back-End Load	0.00%
Transaction Fee	None
Account Minimum	\$1,000

#### **TOP TEN EQUITY HOLDINGS**

Ascendis Pharma A/S	1.14%
Comfort Systems USA Inc.	1.11%
Avient Corp.	1.07%
Wintrust Financial Corp.	1.07%
COPT Defense Properties	1.03%
FTAI Aviation Ltd.	0.99%
Portland General Electric Co.	0.97%
Herc Holdings Inc.	0.93%
SPX Technologies Inc.	0.92%
Brinker International Inc.	0.87%
Total	10.10%

The performance data shown represent past performance, which is not a guarantee of future results. Investment returns and principal value will fluctuate, so that investors' shares, when sold, may be worth more or less than their original cost. Current performance may be lower or higher than performance data cited. Before investing in any UCF fund, prospective investors should carefully consider the investment objectives, risks and expenses.

475 Riverside Drive, Suite 1020

• New York, NY 10027

• 877-806-4989 • www.ucfunds.org

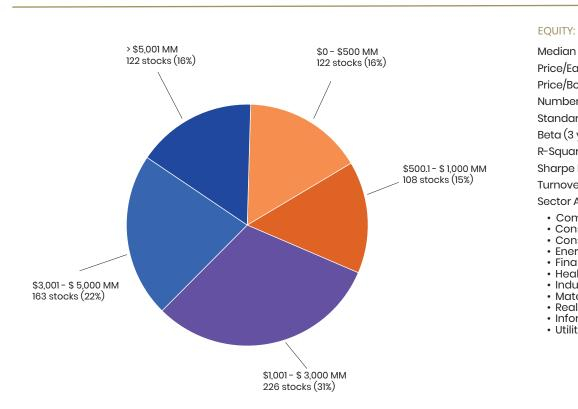


United Church Funds

# **SMALL CAP EQUITY FUND**

### **MARKET CAPITALIZATION**

#### **FUND CHARACTERISTICS**



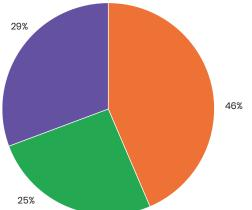
Median Market Cap (\$MM)	2,164.54
Price/Earnings Ratio	17.78x
Price/Book Ratio	2.31x
Number of Stocks	741
Standard Deviation (3 yrs.)	22.1%
Beta (3 yrs.)	1.04
R-Squared (3 yrs.)	0.99
Sharpe Ratio (3 yrs.)	-0.19
Turnover (1 yr.)	72.00%
Sector Allocation	
<ul> <li>Communication Services</li> <li>Consumer Discretionary</li> <li>Consumer Staples</li> <li>Energy</li> <li>Financials</li> <li>Health Care</li> <li>Industrials</li> <li>Materials</li> <li>Real Estate</li> </ul>	2.8% 9.7% 2.2% 3.3% 18.3% 16.2% 21.1% 4.3% 4.9%

- Information Technology 13.1% 2.8%
- Utilities

Due to rounding, totals may not equal 100%

## **MANAGERS & ASSET CLASSES**





United Church Funds (UCF) is a faith-based, mission-driven, nonprofit corporation that exclusively serves institutional investors. The information provided by UCF is for general informational purposes only and does not constitute legal, tax, investment or financial advice. Full legal disclaimer information is available at ucfunds.org/legal-disclaimer/.