

SMALL CAP EQUITY FUND

FUND OBJECTIVE

Seeks to provide investors with a total return consistent with a diversified portfolio of U.S. small capitalization stocks.

INVESTMENT STRATEGY

The Fund invests primarily in U.S small capitalization common stocks and other equity-type securities of companies headquartered in the U.S. The weighted average market capitalization is typically under \$1.5 billion. The Fund employs shareholder engagement and social and environmental screens.

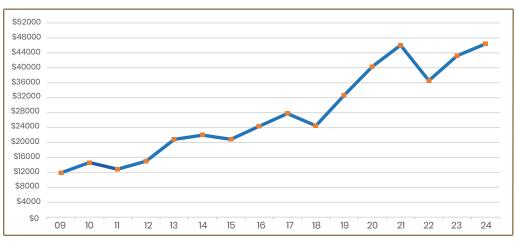
INVESTMENT PERFORMANCE

Average Annual Performance % as of 03/31/2024	Qtr.	Year to Date	One Year	Three Years	Five Years	Ten Years
Small Cap Equity Fund	7.42	7.42	22.00	1.44	10.14	8.18
Lipper Small Cap Core	5.74	5.74	19.51	4.22	9.52	7.69
Russell 2000 Index	5.18	5.18	19.71	-0.10	8.11	7.58

All performance results are shown net of fees

GROWTH OF \$10,000 (from 01/01/09 - 03/31/24)

This table reflects net performance



UCF OVERVIEW

- · Over \$1.1B in AUM
- · Over 1,000 faith-based investors
- · Expertise in ESG and SRI
- · Fundamental ESG and SRI Philosophy

FUND DETAILS

Russell 2000 Index Benchmark 2005 Inception \$62 million Assets

Yield 1.01%

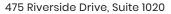
EXPENSES & MINIMUMS

Expense Ratio	1.11%
12b-1	0.00%
Front-End Load	0.00%
Back-End Load	0.00%
Transaction Fee	None
Account Minimum	\$1,000

TOP TEN EQUITY HOLDINGS

Avient Corp.	1.26%
Ascendis Pharma A/S	1.14%
SM Energy Co.	1.05%
Super Micro Computer Inc.	1.03%
Herc Holdings Inc.	0.96%
Hexcel Corp.	0.96%
Patterson-UTI Energy Inc.	0.94%
Comfort Systems USA Inc.	0.91%
Louisiana-Pacific Corp.	0.90%
Installed Building Products Inc.	0.89%
Total	10.04%

The performance data shown represent past performance, which is not a guarantee of future results. Investment returns and principal value will fluctuate, so that investors' shares, when sold, may be worth more or less than their original cost. Current performance may be lower or higher than performance data cited. Before investing in any UCF fund, prospective investors should carefully consider the investment objectives, risks and expenses.



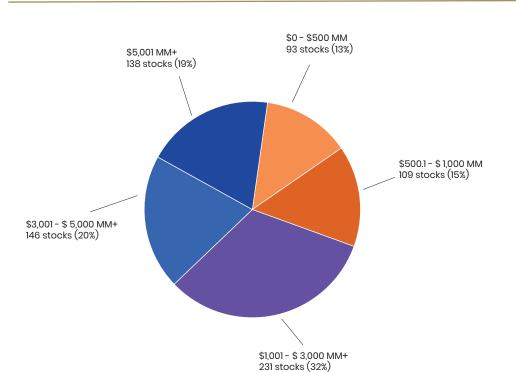
New York, NY 10027

• 877-806-4989 • www.ucfunds.org



SMALL CAP EQUITY FUND

MARKET CAPITALIZATION



FUND CHARACTERISTICS

EQUITY:

Median Market Cap (\$MM)	2,222.17
Price/Earnings Ratio	15.04x
Price/Book Ratio	2.19x
Number of Stocks	717
Standard Deviation (3 yrs.)	20.3%
Beta (3 yrs.)	1.03
R-Squared (3 yrs.)	0.98
Sharpe Ratio (3 yrs.)	-0.06
Turnover (1 yr.)	74.80%
Sector Allocation	
Communication Services Consumer Discretionary Consumer Staples Energy Financials Health Care Industrials Materials Real Estate Information Technology Utilities Cash	2.3% 11.1% 1.7% 5.2% 15.6% 16.4% 20.3% 4.7% 3.8% 15.5% 2.3%
• ETF	0.0%

Due to rounding, totals may not equal 100%

MANAGERS & ASSET CLASSES



