

INTERNATIONAL EQUITY FUND

FUND OBJECTIVE

Seeks to provide investors with a total return consistent with a diversified portfolio of international stocks.

INVESTMENT STRATEGY

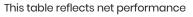
The Fund invests in foreign equities and other equity-type securities issued by companies domiciled in developed countries – Europe, Asia and the Far East (EAFE) – and emerging markets. The target allocation for emerging market exposure is 25%, with a range of 15%-35%. The Fund employs shareholder engagement and social and environmental screens.

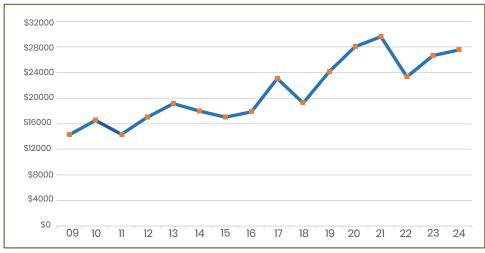
INVESTMENT PERFORMANCE

Average Annual Performance % as of 03/31/2024	Qtr.	Year to Date	One Year	Three Years	Five Years	Ten Years
International Equity Fund	3.28	3.28	9.94	-1.80	5.21	3.63
Lipper International Equity	5.13	5.13	13.59	3.36	6.60	4.31
MSCI ACWI ex US net	4.69	4.69	13.26	1.94	5.97	4.39

All performance results are shown net of fees

GROWTH OF \$10,000 (from 01/01/09 - 03/31/24)





UCF OVERVIEW

- Over \$1.1B in AUM
- Over 1,000 faith-based investors
- Expertise in ESG and SRI
- Fundamental ESG and SRI Philosophy

FUND DETAILS

Benchmark	MSCI ACWI ex US net
Inception	2005
Assets	\$175 million
Yield	3.07%

EXPENSES & MINIMUMS

Expense Ratio	1.04%
12b-1	0.00%
Front-End Load	0.00%
Back-End Load	0.00%
Transaction Fee	None
Account Minimum	\$1,000

TOP TEN EQUITY HOLDINGS

Taiwan Semiconductor Co. Ltd.	2.95%
ASML Holding NV	1.53%
United Overseas Bank Ltd.	1.26%
Atlas Copco AB	1.18%
MercadoLibre Inc.	1.08%
Novartis AG	1.08%
HDFC Bank Ltd.	1.00%
Investor AB	0.98%
Shopify Inc.	0.96%
Alibaba Group Holding Ltd.	0.93%
Total	12 95%
Iotai	12.30%

The performance data shown represent past performance, which is not a guarantee of future results. Investment returns and principal value will fluctuate, so that investors' shares, when sold, may be worth more or less than their original cost. Current performance may be lower or higher than the performance data cited. Before investing in any UCF fund, prospective investors should consider carefully the investment objectives, risks and expenses.

475 Riverside Drive, Suite 1020

New York, NY 10027

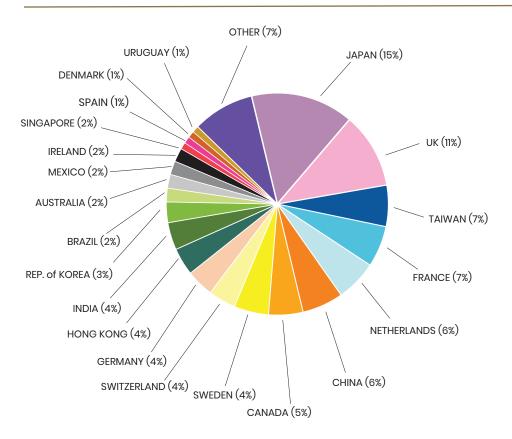
877-806-4989
 www.ucfunds.org





INTERNATIONAL EQUITY FUND

COUNTRY ALLOCATION



FUND CHARACTERISTICS

EQUITY: Median Market Cap (\$MM) 9,393.94

	3,333.34
Price/Earnings Ratio	11.79x
Price/Book Ratio	1.70x
Number of Stocks	345
Standard Deviation (3 yrs.)	17.7%
Beta (3 yrs.)	0.90
R-Squared (3 yrs.)	0.97
Sharpe Ratio (3 yrs.)	-0.26
Turnover (1 yr.)	17.21%
Sector Allocation	
 Communication Services Consumer Discretionary Consumer Staples Energy Financials Health Care Industrials Materials Real Estate Information Technology Utilities Cash ETF 	4.6% 13.2% 10.1% 4.0% 21.1% 8.8% 16.2% 4.6% 0.6% 16.1% 0.6% 16.1% 0.5% 0.1%

Due to rounding, totals may not equal 100%

MANAGERS & ASSET CLASSES

