UNITED CHURCH FUNDS

BEYOND FOSSIL FUELS FUND

FUND OBJECTIVE

Seeks to provide investors with a total return consistent with a globally diversified equity portfolio free of investments in companies that explore for or produce fossil fuels.

INVESTMENT STRATEGY

An enhanced global equity index portfolio that invests in a broad array of U.S. common stocks, international developed markets and emerging market countries. The Fund avoids investments in companies with the greatest amount of fossil fuel reserves – those that produce or explore for oil, gas or coal. The Fund employs shareholder engagement and social and environmental screens.

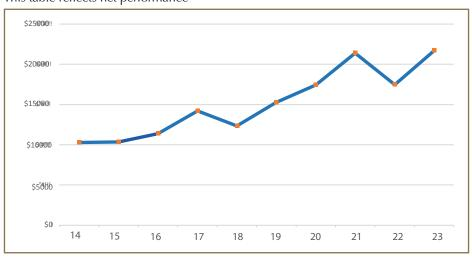
INVESTMENT PERFORMANCE

Average Annual Performance % as of 12/31/23	Qtr.	Year to Date	One Year	Three Years	Five Years	Ten Years
Beyond Fossil Fuels Fund	10.93	24.08	24.08	7.56	11.96	N/A
Lipper Global Equity	10.87	17.34	17.34	5.02	10.31	N/A
S&P 500 Index/MSCI ACWI IMI net, linked	11.14	21.58	21.58	5.46	11.49	N/A

All performance results are shown net of fees

GROWTH OF \$10,000 (from 11/01/14 to 12/31/23)

This table reflects net performance



UCF OVERVIEW

- Over \$1B in AUM
- Over 1,000 faith-based investors
- Expertise in ESG and SRI
- Fundamental ESG and SRI Philosophy

FUND DETAILS

Yield

Benchmark	S&P 500 Index/
	MSCI ACWI IM
	net, linked
Inception	2014
Assets	\$127 million

2.43%

EXPENSES & MINIMUMS

Expense Ratio	0.75%
12b-1	0.00%
Front-End Load	0.00%
Back-End Load	0.00%
Transaction Fee	None
Account Minimum	\$1,000

TOP TEN EQUITY HOLDINGS

Total	21.04%
Novo Nordisk A/S	0.95%
Broadcom Inc.	1.05%
Berkshire Hathaway Inc.	1.09%
Amazon.com Inc.	1.45%
Meta Platforms Inc.	1.61%
NVIDIA Corp.	2.22%
iShares MSCI ACWI ETF	2.61%
Alphabet Inc.	2.67%
Microsoft Corp.	3.64%
Apple Inc.	3.75%

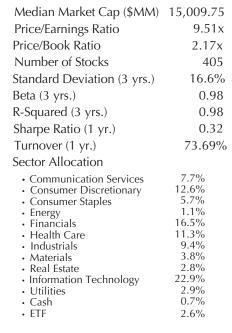
The performance data shown represent past performance, which is not a guarantee of future results. Investment returns and principal value will fluctuate, so that investors' shares, when sold, may be worth more or less than their original cost. Current performance may be lower or higher than the performance data cited. Before investing in any UCF fund, prospective investors should carefully consider the investment objectives, risks and expenses.

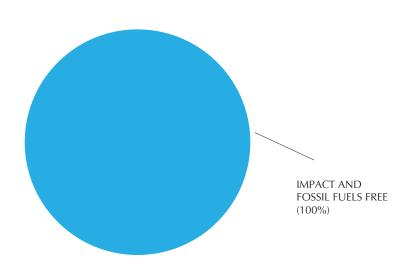
BEYOND FOSSIL FUELS FUND

ASSET ALLOCATION

FUND CHARACTERISTICS







Due to rounding totals may not equal 100%

MANAGERS & ASSET CLASSES



^{*} Previously Quantitative Management Associates LLC

